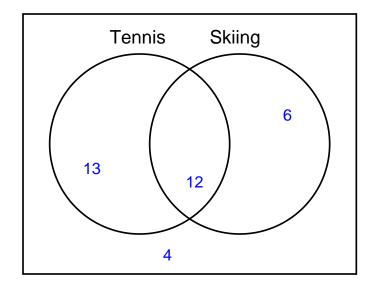
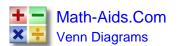
Name :	 Score :	
Teacher:	Date:	

Answer the Questions Based on the Venn Diagram



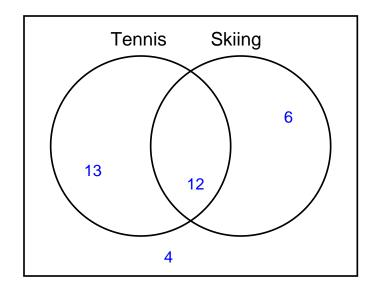
- 1) How many students like both Tennis and Skiing?
- 2) How many students do not like Skiing? _____
- 3) How many students do not like Tennis?
- 4) How many students do not like both Tennis and Skiing? _____
- 5) How many students like Skiing?
- 6) How many students only like Skiing?
- 7) How many students like Tennis?
- 8) How many students do not like either Tennis or Skiing?
- 9) How many students only like Tennis? _____
- 10) How many students like Tennis or Skiing?



Name : _____ Score : _____

Teacher: _____ Date:

Answer the Questions Based on the Venn Diagram



- 1) How many students like both Tennis and Skiing? _______
- 2) How many students do not like Skiing? _____
- 3) How many students do not like Tennis? _____10_____
- 4) How many students do not like both Tennis and Skiing? _____23
- 5) How many students like Skiing? _______
- 6) How many students only like Skiing? ___6
- 7) How many students like Tennis? 25
- 8) How many students do not like either Tennis or Skiing? ____4
- 9) How many students only like Tennis? ____13
- 10) How many students like Tennis or Skiing? 31